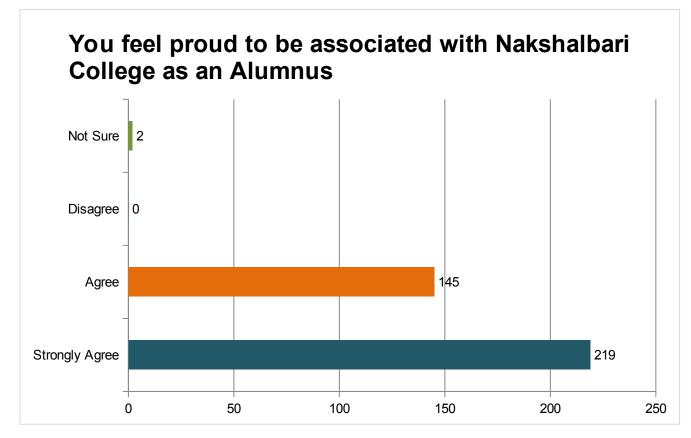
Naxalbari : Darjeeling

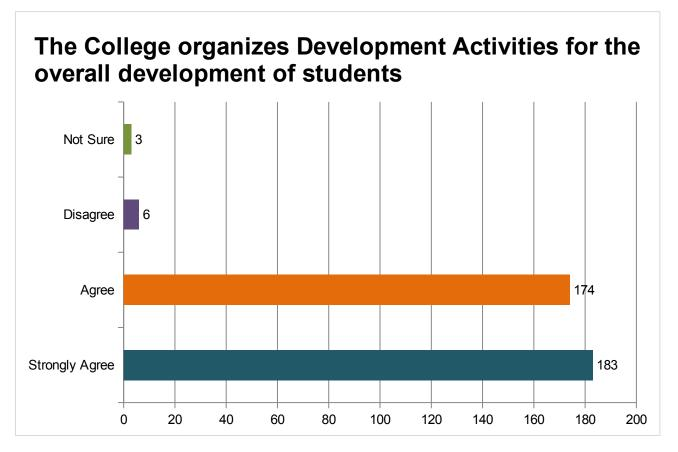
Analysis Alumni Feedback, 2020-21

(Number of respondents: 366)



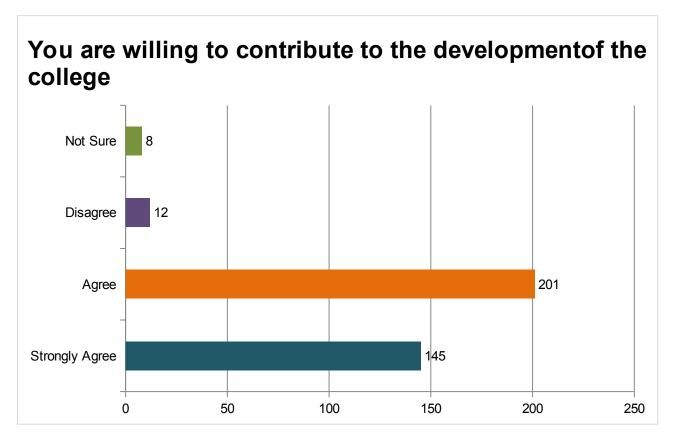
This Chart shows the percentage of respondents. 59.83% of students agree, 39.62% of students strongly agree and 0.55% of students that they are proud to be associated with Nakshalbari College as alumni.

Naxalbari : Darjeeling



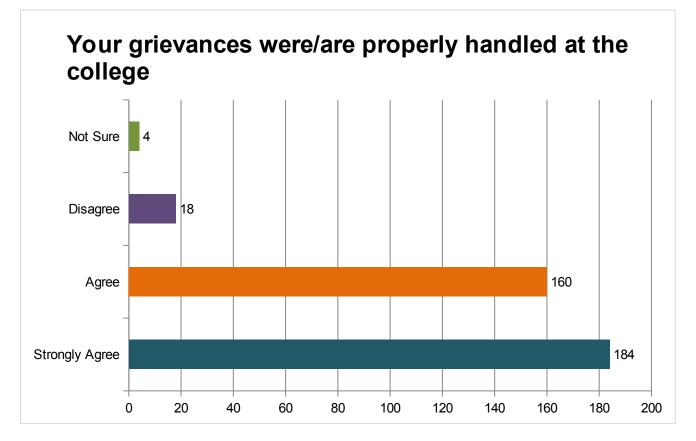
This Chart shows the percentage of respondents. In regard to the College organizing development activities for the overall development of students, 50% students strongly agree, 47.54% students agree, 1.64% students disagree, 0.81% students not sure.

Naxalbari : Darjeeling



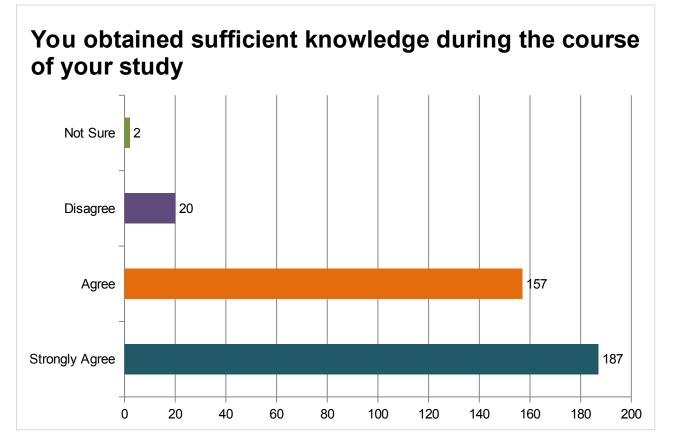
This Chart shows the percentage of respondents. 39.61% students strongly agree, 54.92% agree, 3.28% disagree and 2.19% not sure in relation to their willingness to contribute to the development of the College.

Naxalbari : Darjeeling



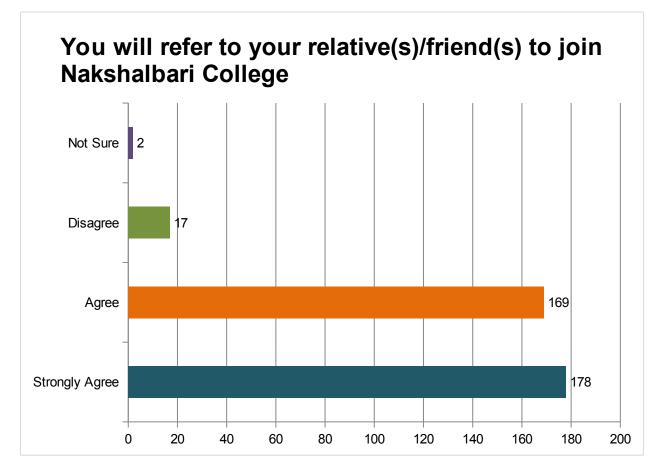
This Chart shows the percentage of respondents. In regard to the addressing the grievances of the students by the College, 50.27% students strongly agree, 43.72% students agree, 4.92% students disagree and 1.09% students not sure.

Naxalbari : Darjeeling



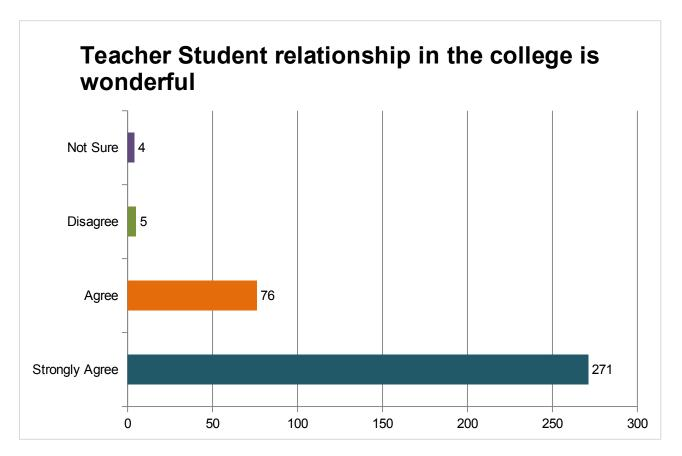
This Chart shows the percentage of respondents. In response to the statement whether students obtained sufficient knowledge during the course of their study, 51.09% students strongly study, 42.90% agree, 5.46% students disagree and 0.55% students not sure.

Naxalbari : Darjeeling



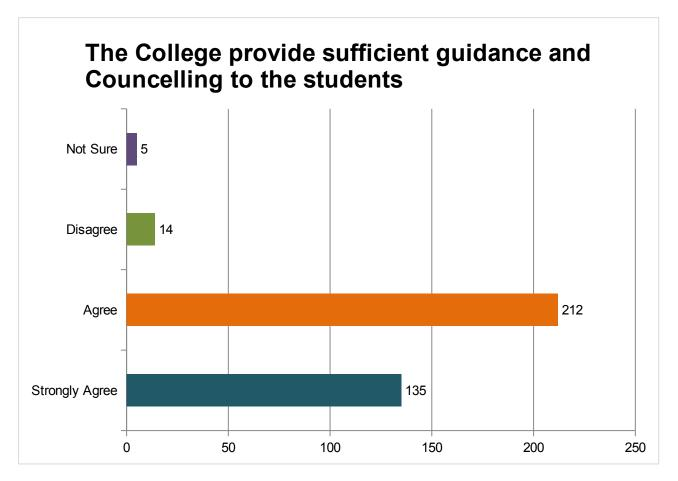
This Chart shows the percentage of respondents. While asked whether they will refer to their relative(s)/friend(s) to join Nakshalbari College, 48.63% students strongly agree, 46.17% agree, 4.64% students disagree and 0.55% students not sure.

Naxalbari : Darjeeling



This Chart shows the percentage of respondents. Whether Teacher Student relationship in the college is wonderful, 74.04% students strongly agree, 20.77% students agree, 1.37% students disagree and 1.09% students not sure.

Naxalbari : Darjeeling



This Chart shows the percentage of respondents. Whether the College provides sufficient guidance and counseling to the students, 36.89% students strongly agree, 57.92% agree, 3.83% students disagree, 1.37% students not sure.